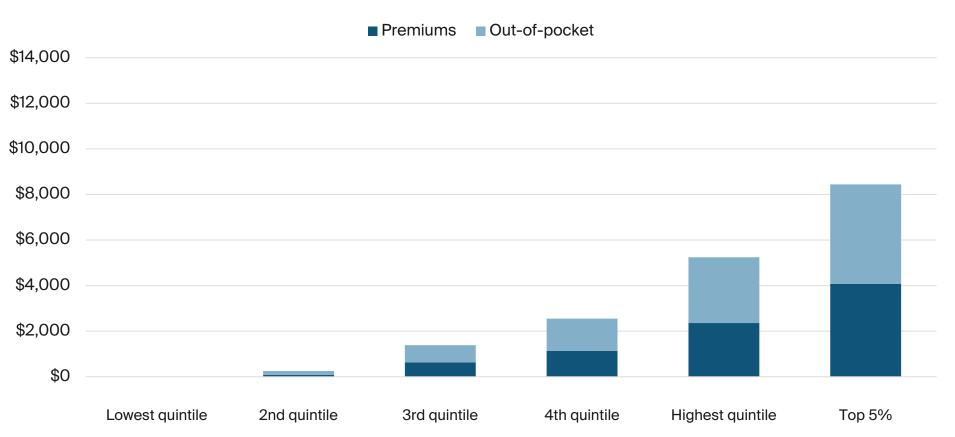
## Distribution of Health Care Spending Under Current Law

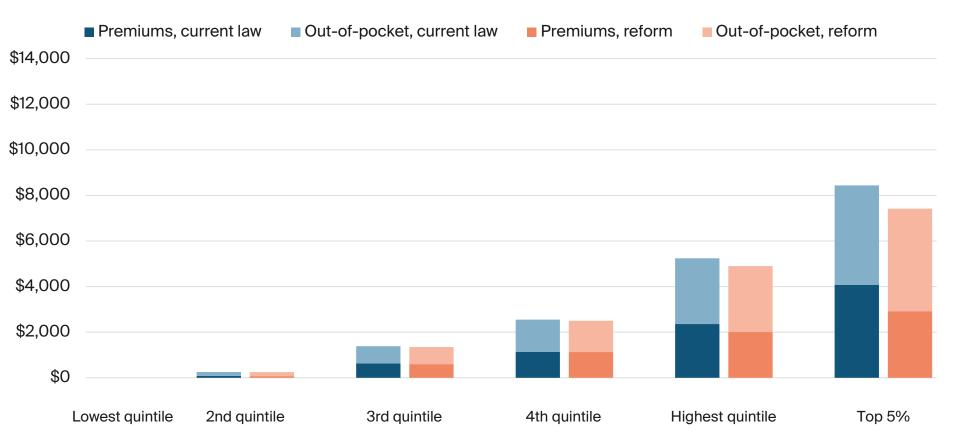
Dollars per person; average within family





## Distribution of Health Care Spending Under Current Law and Reform

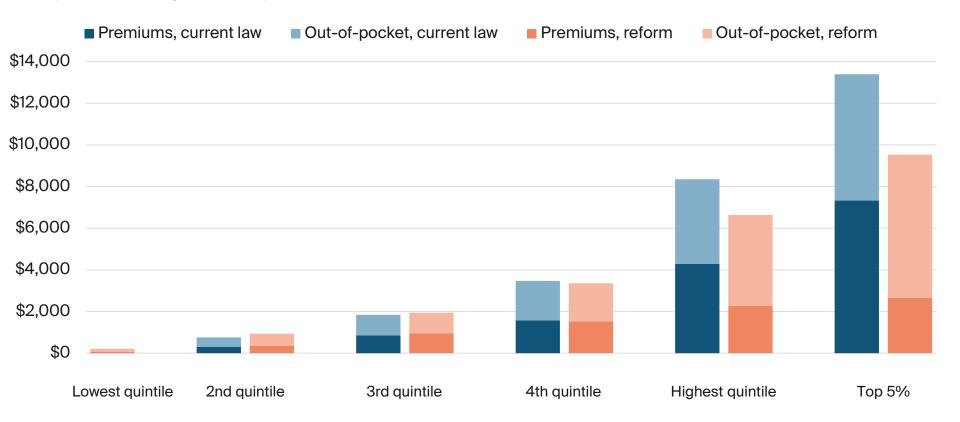
Dollars per person; average within family





# Distribution of Health Care Spending Under Current Law and Reform for People with Nongroup Coverage Under Reform

Dollars per person; average within family



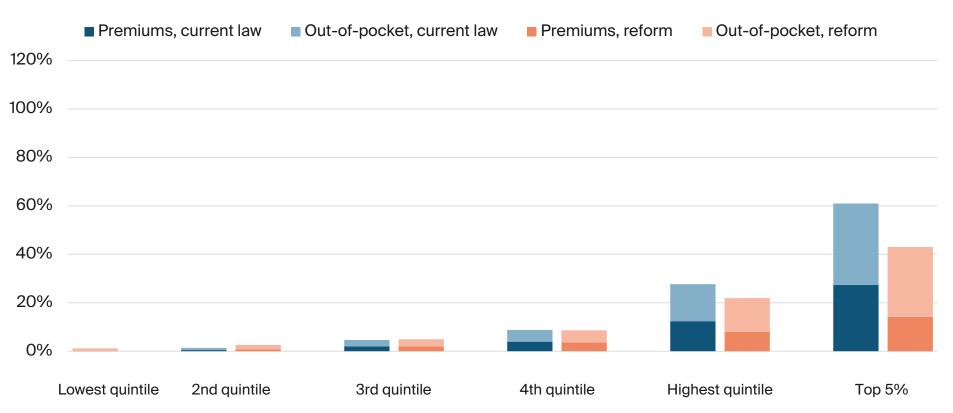
Data: The Urban Institute's Health Insurance Policy Simulation Model 2021. Estimates of current law and reform reflect 2022 projections absent the health insurance reforms included in the American Rescue Plan Act.

Note: The people included in this measure had a mix of insurance coverage under current law.



## Distribution of Health Care Spending, Current Law and Reform

Percentage of household incomes; average within family



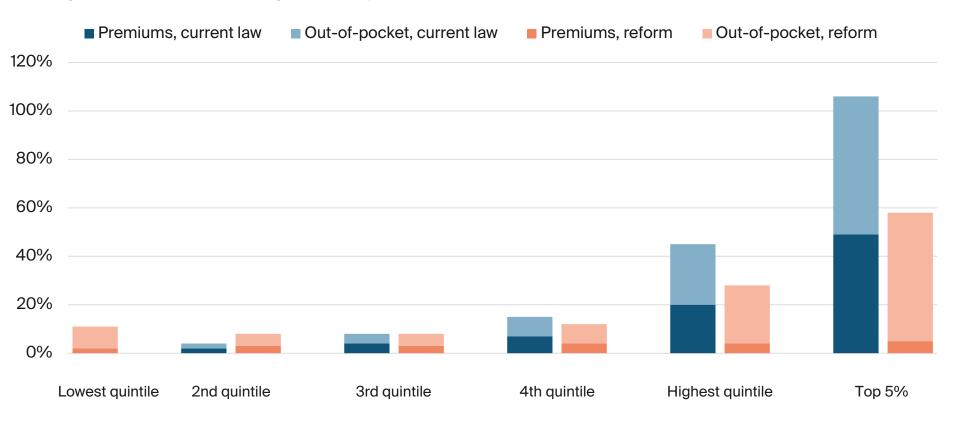
Data: The Urban Institute's Health Insurance Policy Simulation Model 2021. Estimates of current law and reform reflect 2022 projections absent the health insurance reforms included in the American Rescue Plan Act.

Note: The people included in this measure had a mix of insurance coverage under current law.



# Distribution of Health Care Spending Under Current Law and Reform for People with Nongroup Coverage Under Reform

Percentage of household incomes; average within family



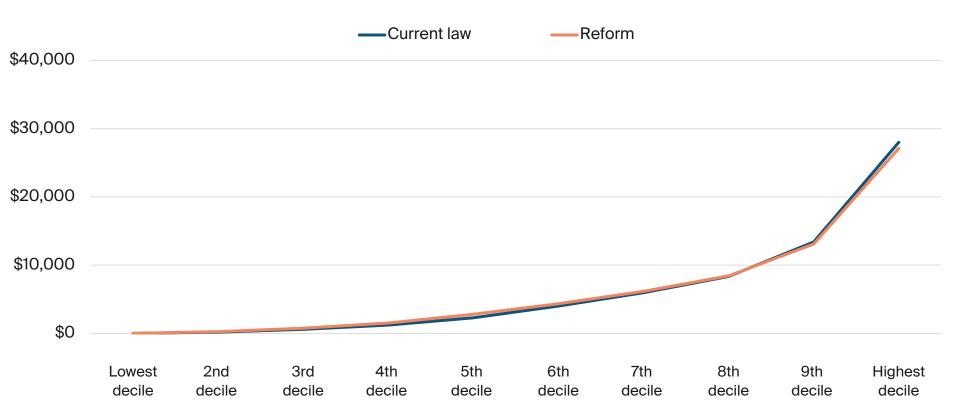
Data: The Urban Institute's Health Insurance Policy Simulation Model 2021. Estimates of current law and reform reflect 2022 projections absent the health insurance reforms included in the American Rescue Plan Act.

Note: The people included in this measure had a mix of insurance coverage under current law.



## Distribution of Health Care Consumed at Standardized Cost Under Current Law and Reform

Standardized dollars per person





## Distribution of Change in Health Care Consumed at Standardized Cost Under Reform

